

The Effects of Pistachio (*Pistacia Vera* L.) on Metabolic Syndrome Components: A Comprehensive Review

Seyyed Mohammad Qazi¹, Mohsen Imenshahidi^{2, 3*}, Hossein Hosseinzadeh^{2, 3*}

1. School of Pharmacy, Mashhad University of Medical Sciences, Mashhad, Iran.

2. Pharmaceutical Research Center, Pharmaceutical Technology Institute, Mashhad University of Medical Sciences, Mashhad, Iran. 3. Department of Pharmacodynamics and Toxicology, School of Pharmacy, Mashhad University of Medical Sciences, Mashhad, Iran.

* Equal Corresponding Author

ARTICLEINFO	ABSTRACT
<i>Article type:</i> Review Article	Introduction : Pistachio (<i>Pistacia vera</i> L.) is a nutrient-dense nut with a healthy nutritional profile and a long history of consumption in the Mediterranean diet and traditional medicine of different countries. — Besides drug treatments, dietary modification is also an important and modifiable factor that can affect
<i>Article History:</i> Received: 15 Mar 2023 Accepted: 05 Apr 2023 Published: 14 Apr 2023	the prevention and treatment of the metabolic syndrome. This item may benefit metabolic syndrome management when considered in diet planning. This paper aimed to discuss the role of the pistachio in the management of metabolic syndrome.
	Method: PubMed, EMBASE, and Scopus were searched for data collection using related keywords.
<i>Keywords:</i> Metabolic syndrome Pistachio <i>Pistacia vera</i> L. Diabetes Obesity Hyperlipidemia Blood pressure	Results : A total of 113 articles were included in this review from 220 found documents. The most recent data published were investigated regarding the beneficial effects of pistachios on metabolic syndrome components, including hypertension, hyperlipidemia, obesity, and diabetes mellitus. The profile of nutrients and most important phytochemicals of pistachio were presented. The main mechanisms of action of pistachio in metabolic syndrome are also discussed and summarized in some figures.
	Conclusion : Based on the results, although pistachio has been less investigated than other nuts, considerable studies provide evidence of its beneficial effects on different components of metabolic syndrome.
Please cite this paper a	JS:

Please cite this paper as:

Qazi SM, Imenshahidi M, Hosseinzadeh H. The Effects of Pistachio (*Pistacia Vera L*.) on Metabolic Syndrome Components: A Comprehensive Review. J Nutr Fast Health. 2023; 11(1): 73-86. DOI: 10.22038/JNFH.2023.71247.1434.

Introduction

Metabolic Syndrome

Metabolic syndrome is a collection of risk factors, including hypertension, insulin resistance, abdominal obesity, and atherogenic dyslipidemia. The prothrombotic state, proinflammatory state, and nonalcoholic fatty liver disease also may be presented in metabolic syndrome (1).

Several definitions of metabolic syndrome are suggested by the World Health Organization, the European Group for the Study of Insulin Resistance (EGIR), and the National Cholesterol Education Program Adult Treatment Panel III (NCEP ATP III). Although there are slight differences among definitions, they all overlap in diagnostic criteria, and the main components in all definitions are as explained above (2). Metabolic syndrome patients are diagnosed with at least three of these risk factors: glucose intolerance, hypertension, abdominal obesity, hypertriglyceridemia, decreased HDL, and hypercholesterolemia (3).

Almost one billion people in the world have metabolic syndrome. Lifestyle, nutrition, and socioeconomic factors significantly impact the incidences of metabolic syndrome (4). The prevalence of metabolic syndrome in the Middle East has been estimated in women at about 32.1% to 42.7% and in men at about 20.7% to 37.2% (5).

The pathophysiology of metabolic syndrome is multidimensional, complicated, and incompletely understood. The main factors in the onset and development of metabolic syndrome are persistent oxidative stress, insulin resistance, endothelial dysfunction, chronic inflammation, and neurohormonal activation (6).

^{*} Corresponding author: Hossein Hosseinzadeh, Pharmaceutical Research Center, Pharmaceutical Technology Institute, Mashhad University of Medical Sciences, Mashhad, Iran. Tel: +985131801193, Email: hosseinzadehh@mums.ac.ir.

Mohsen Imenshahidi, Pharmaceutical Research Center, Pharmaceutical Technology Institute, Mashhad University of Medical Sciences, Mashhad, Iran. Tel: +985131801192, Email: ImenM@mums.ac.ir

^{© 2023} mums.ac.ir All rights reserved.

This is an Open Access article distributed under the terms of the Creative Commons Attribution License (http://creativecommons.org/licenses/by/3.0), which permits unrestricted use, distribution, and reproduction in any medium, provided the original work is properly cited.

Since metabolic syndrome is multidimensional and results from several pathophysiological processes, no single intervention can address all aspects of this syndrome. Many drugs from different drug classes have been used to treat this disorder. including Biguanides, Thiazolidinediones, Statins, insulin, ACE Inhibitors, Angiotensin II Receptor Blockers, and Agents. Despite Antiplatelet all these medications, current medical treatments have been unable to stop this disorder completely. Comprehensive research projects attempt to develop new herbal and synthetic medications to manage this prevalent syndrome.

Besides drug treatments, lifestyle interventions and dietary modifications are also essential and modifiable factors that can affect the prevention and treatment of metabolic syndrome. In addition, various plants and natural dietary compounds have been used to counteract metabolic syndromes, and the preventive and therapeutic effect of plant-based medications and diets against metabolic syndromes has been shown by research projects (7) (8) (9) (10, 11) (12).

Many studies have shown the effects of some foods, especially nuts, in the treatment and prevention of metabolic syndrome and cardiovascular diseases. Adding nuts to the Mediterranean diet has positively impacted blood lipids and cardiovascular diseases (13).

Epidemiological and clinical studies have shown that nuts consumption (including pistachios, almonds, hazelnuts, Brazil nuts, cashews, pecans, and walnuts) and peanut (legumes) improves various diseases, including oxidative stress (14) (15), insulin resistance (16), and endothelial dysfunction (17).

Although pistachio has been less investigated than other nuts (walnut, almonds, hazelnut), broad evidence confirms its beneficial effects on risk factors of cardiovascular and metabolic diseases, including hyperlipidemia and insulin resistance, and oxidative stress (18) (19) (20) (21). Therefore, the effects of pistachio on metabolic syndrome should be evaluated, especially regarding associated mechanisms.

Material & Method

PubMed, EMBASE, and Scopus were searched for data collection using the following keywords with *pistacia vera* L: "metabolic syndrome," Hypertension or "blood pressure," or hypotensive or antihypertensive, diabetes or insulin or hyperglycemia or hypoglycemic or antidiabetic or antihyperglycemic or "blood glucose," overweight or obesity or anti-obesity, dyslipidemia or "high triglyceride" or hypertriglyceridemia or hyperlipidemia or "high cholesterol" or hypercholesterolemia, Atherosclerosis or atherogenic, In total, 220 articles were found, of which 113 were included in this review without time limitations.

Pistacia Vera L.

The pistachio (*Pistacia vera* L.) is one of the most popular tree nuts worldwide, with universal importance for its nutritional, economic, and health Properties (22) (23) (24) (25).

The genus of *Pistacia* systematically fits into the family of Anacardiaceae. This family contains about 20 species; five are more popular, including *P. lentiscus*, *P. vera*, *P. terebinthus*, *P. atlantica*, and *P. khinjuk* (26). *Pistacia vera* L. (pistachio) is the only species that gives edible nuts with commercially acceptable sizes in this genus. Other species include *P. cabulica*, *P. atlantica*, *P. falcata*, *P. kinjuk*, *P. chinensis*, *P. integerrima*, *P. kurdica*, *P. terebinthus* P. *mutica*, *P. lentiscus*, *P. palaestina*, are used mostly for oil extraction, forestry, and wood production (27).

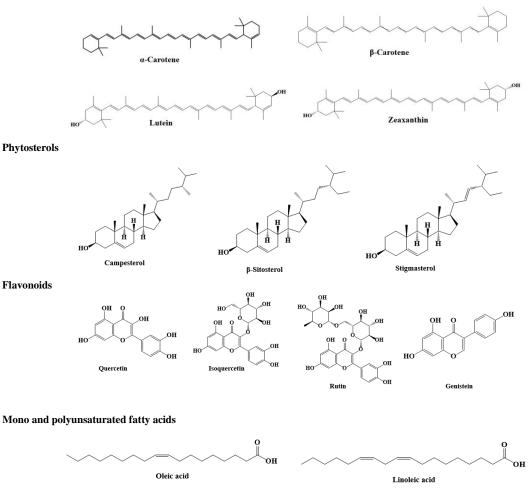
Pistachio is a native and ancient plant of the Middle East (13). The evidence of pistachio consumption back to 7000 B.C. This plant is cultivated in the United States, the Middle East, and Mediterranean countries. Iran and the United States are the two main producers and exporters of pistachio (26). Iran is an important source of germplasm of pistachio and has several male genotypes and more than 70 genotypes and cultivars of female pistachios. The most popular types of pistachios in Iran are Ahmad Aghaei, Akbari, Koaleghoochi, Ouhadi, Qazvini, and Shah Pasand Damghan (27). Pistachio is mainly used as a tasty snack or an ingredient in the food industry, which is beneficial for the human diet and is rich in nutrient content (22).

Pistacia species have numerous traditional uses. Different parts of *P. lentiscus, P. vera, P. khinjuk, P. atlantica,* and *P. terebinthus* have been used in traditional Iranian medicine (TIM) as useful medicines for a wide range of purposes like antiseptic, tonic, antihypertensive, aphrodisiac, management of gastrointestinal, dental, liver, respiratory tract and urinary tract disorders and diabetes (26). Meanwhile, the fruit kernel of *P.*

Qazi SM et al

vera is used as a tonic in cardiac, stomach, hepatic, and brain diseases (28).

P. vera nut has a special profile of nutrients. Pistachios are rich in protein (about 20% of total weight) with almost 2% of L-arginine. L-arginine is a precursor of NO as an endogenous vasodilator, which has a crucial role in vascular tonicity (29). Pistachios contain sufficient amounts of all essential amino acids based on the **Carotenoids** WHO-recommended essential amino acid pattern (30). The ratio of the essential amino acid (essential amino acid: total amino acid) in pistachios is 39.1, higher than almost all nuts (walnuts, almonds, hazelnuts, and pecans). Compared to other tree nuts, pistachios have the highest content of branched-chain amino acids (1·262 g valine, 1·599 g leucine, and 0·932 g isoleucine per 100 g) (31).



JNFH

Figure 1. Main pharmacologically active compounds of Pistacia vera L. and their chemical structure

Pistachio is a rich source of monounsaturated (53.5%) and polyunsaturated (29.1%) fatty acids and contains small amounts of saturated fatty acids (11%). Hence, the ratio of unsaturated fatty acids to saturated fatty acids in pistachio is high. Such a ratio makes pistachio optimal for improving the lipid profile (32). Several studies have implied that unsaturated fatty acids prevent insulin resistance and diabetes development,

while saturated fatty acids promote insulin resistance (33) (34, 35). Oleic and linoleic acids comprise more than 60% of the total fatty acids content of pistachios and are known for their hypoglycemic, cardioprotective, hypocholesterolemic, and anti-inflammatory effects (35) (36). The total content of omega-6 and omega-3 fatty acids in pistachio are 13.2% and 0.25%, respectively (37). Pistachios have 0.3% weight of soluble fiber and 10% of insoluble fiber (27). Among all nuts, only almonds have comparable content of fiber (13% of Weight) (31). Compared to other nuts, pistachios are considered a good source of vitamins C and A, folic acid, thiamin, pyridoxine, and other vitamins of group B, except vitamin B12 (38). For example, 100g of pistachios

provides 0.87mg and 1.7mg of thiamin (50% of the RDA) and pyridoxine (exceeding the total RDA) respectively. Pistachios also provide high amounts of vitamin K (approximately 13.2mg/100g, equivalent to 50% of the RDA). A higher dietary intake of vitamin K lowers the risk of diabetes and some other chronic diseases (31) (39) (40).

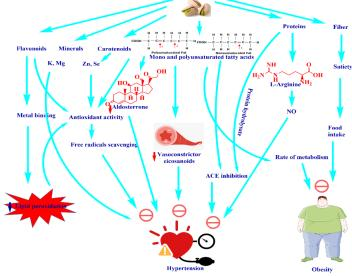


Figure 2. The possible mechanism of actions of pistachio on hypertension and obesity.

Pistachios are rich in main minerals, including potassium, magnesium, calcium, copper, and manganese. This mineral profile may have a beneficial role in lowering blood pressure. Pistachios also provide selenium and zinc, which have established antioxidant effects (38). Pistachios contain large amounts of phenolic compounds. The flavonoids, including flavonols, flavanols, flavanones, anthocyanins, and isoflavones, are the main class of phenolic compounds of pistachio that reach 16–70 mg/100g of pistachios depending on the variety (41) (27) (37).

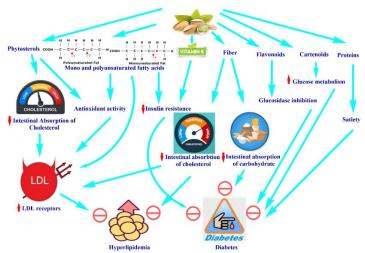


Figure 3. The possible mechanism of actions of pistachio on hyperlipidemia and diabetes.

Pistachio flavonoids (polyphenols) are bioaccessible and available for absorption in the stomach and intestine. The amount of polyphenol compounds in roasted pistachios is the same as in raw pistachios (42, 43). These phenolic compounds have important antioxidant, cardioprotective, and vasoprotective properties (44). For example, Anthocyanidins significantly bind to metals and inhibit metal-induced lipid oxidation, playing a vital role in the antioxidant properties of pistachio phenolic compounds (45).

Pistachios have 2790mg/Kg of phytosterol, including campesterol, stigmasterol, and bsitosterol) which is the highest among nuts. Walnut, almond, and hazelnut have between 1130 to 1990mg/kg of phytosterol (including D5-avenasterol, sitosterol, stigmasterol, and campesterol) (46).

Several studies have indicated that phytosterols dose-dependently reduce plasma levels of cholesterol (46).

In addition, pistachios contain significant amounts of lutein and zeaxanthin (10) (xanthophyll carotenoids), while other nuts do not have significant amounts of these xanthophyll carotenoids (31) (47). Zeaxanthin is concentrated in the retina and protects the retina from phototoxic damage and age-related macular degeneration as a potent antioxidant (47).

As mentioned above, the benefits of nuts in managing cardiovascular diseases and dysmetabolic conditions, such as obesity and diabetes mellitus, were shown in epidemiological and clinical studies (48) (49). Accordingly, the US Food and Drug Administration (7) and the American Heart Association have recommended the continuous consumption of nuts in the general population's diet to prevent the risk of metabolic syndrome and cardiovascular diseases (31).

According to International Nut & Dried Fruits, almonds and walnuts were the most consumed tree nuts in 2019. These two nuts' estimated worldwide consumption was 30% and 20%, respectively. The next ranks were Cashews, pistachios, and hazelnuts, with 18%, 15%, and 11% of worldwide consumption, respectively (20, 50). Although the studies conducted on pistachios are less than other nuts (almonds, walnut, and hazelnut), the accumulating evidence supports the beneficial effects of

pistachios on cardiovascular risk factors, especially the lipid-lowering property of this nut (20)(51). Accordingly, in 2010, the US food guide recommended the consumption of pistachio to improve diabetes, metabolic syndrome, and cardiovascular diseases (51).

As mentioned earlier, pistachio has a healthier nutritional profile than other nuts, with low-fat content mainly composed of unsaturated fatty acids, high dietary fiber, and vegetable protein. has rich content Pistachio also of phytochemicals, such as carotenoids and phenolic compounds, and suitable minerals, especially potassium, which makes pistachio a powerful food for improving endothelial function, lipid and glucose homeostasis, obesity, and oxidative stress (20).

In this review article, a variety of *in vitro*, *in vivo*, and clinical studies was investigated to present an updated report about the effects of *P. vera* L. on the prevention and treatment of different aspects of metabolic syndrome, including diabetes, hypertension, hyperlipidemia, and obesity.

The Effects of Pistachio on Hypertension

Hypertension is a major risk factor for numerous diseases and the world's number one cause of death (40). Several studies have shown an inverse relationship between blood pressure and nut consumption (52) (20, 53).

Several studies have also found that pistachios benefit blood pressure (20) (54). In a recent oneblind randomized crossover trial in 2021, the administration of Iranian pistachios (50g for 12 weeks) to 48 diabetic patients significantly reduced systolic blood pressure. The diastolic blood pressure of these patients did not change significantly (55). Similar results were achieved in a Spanish randomized clinical trial conducted on 54 prediabetic patients. Systolic blood pressure was reduced significantly after four months of administration of pistachios (57 g/day), while there were no significant changes in diastolic blood pressure (54).

In addition, a randomized, cross-over clinical trial on 28 patients with dyslipidemia who received a diet with 10% of the total energy from pistachios for four weeks showed a significant reduction in systolic blood pressure and nonsignificant changes were observed in diastolic blood pressure. In this study, a decrease in peripheral vascular dilation was also observed in patients who received higher doses of pistachios (a diet with 20% of energy as pistachios) (56). Another randomized, crossover, controlled feeding trial conducted showed a decrease in systolic blood pressure in 30 patients with type 2 diabetes ($3.5 \pm 2.2 \text{ mm Hg}$) after administration of a diet containing 20% energy from pistachios for four weeks. The most significant reduction was recorded during sleep ($-5.7 \pm 2.6 \text{ mm Hg}$) (57).

On the other hand, three controlled trials demonstrated as a secondary outcome that supplementation with pistachios does not have significant effects on both systolic or diastolic blood pressure (58-60).

Nevertheless, a recent meta-analysis of 20 clinical trials showed that pistachios have the most potent effect on reducing blood pressure among all nuts and therefore, despite the small number of studies, there is more supporting evidence in favor of the blood pressure-lowering effect of pistachios.

Regarding of the mechanism the antihypertensive action of pistachio, arginine can be considered one possible mechanism. As mentioned earlier, pistachios are rich in Larginine, which produces nitric oxide. Nitric oxide acts as an antiplatelet and a vasodilator, and the lack of nitric oxide causes endothelial dysfunction and increases the risk of cardiovascular diseases. Therefore, via nitric oxide production, pistachios can show a vasodilatory action. In agreement with this hypothesis, administering 40 grams of pistachios daily for three months in 60 adults with mild dyslipidemia improves endothelial function and vascular stiffness via a reduction in brachialankle pulse wave velocity and carotid-femoral pulse wave velocity (61).

The angiotensin-converting enzyme (ACE) inhibitory effect of pistachio is another mechanism of its blood pressure-lowering activity. The protein hydrolysates can exhibit pharmacological activities. For example, proteins derived from plant food sources have shown antihypertensive effects (62). Pistachio proteins are hydrolyzed to release bioactive peptides that inhibit ACE. Sequential hydrolysis by pepsin and trypsin provided polypeptides with ACE inhibitory activity (IC₅₀ 0.87 ± 0.04 mg/ml), which also reduced diastolic and systolic blood pressure (16 and 22mmHg respectively) 4h after oral administration (63).

A similar study explored the potential of pistachio to release bioactive peptides with ACE inhibitory effects. The total soluble proteins were extracted from the ground and hydrolyzed at different intervals using chymotrypsin and trypsin. A 24h digestion time showed the highest ACE-inhibition activity (62).

Other possible mechanisms for the antihypertensive effect of pistachios, besides those mentioned above, have been directly tested in animal and human studies.

Meanwhile, various studies have shown that antioxidants can lower blood pressure (64) (65, 66). Antioxidants by scavenging free radicals protect nitric oxide and improve endothelial function and have some potential inhibitory effects on NADPH oxidase. (67, 68).

Pistachio is among the top 50 foods with high antioxidant activity (31) because of its phenolic compounds (69) and several other antioxidants. such as α -tocopherol, β -carotene, phylloquinone, chlorophyll, lutein, selenium, zinc. and phytoestrogens. The prominent antioxidant activity of pistachio is probably due to the synergistic action of these components (27, 70). In addition, pistachio contains significant amounts of several minerals such as potassium, magnesium, calcium, copper, and manganese and this profile of minerals can contribute to the blood pressure-lowering effect of the pistachio (38).

Pistachio is also a rich source of fatty acids (53.5% of monounsaturated fatty acids (43) and 29.1% of polyunsaturated fatty acids) that exhibit antihypertensive activity via several mechanisms. ω -3 polyunsaturated fatty acids compete with ω -6 fatty acids for common metabolic enzymes and thereby decrease the production of vasoconstrictor eicosanoids. Polyunsaturated fatty acids also reduce ACE activity, enhance endothelial nitric oxide generation, decrease plasma aldosterone levels and activate the parasympathetic nervous system (71, 72).

The Effect of Pistachio on Blood Lipid Profile

Hyperlipemia is an established risk factor for cardiovascular diseases. Although nuts contain high-fat content, they have a favorable effect on blood lipids due to the presence of unsaturated fatty acids and other bioactive compounds. Growing evidence shows that nut consumption, including pistachios, improves lipid profiles and weight management (31). In animal studies, it has been shown that pistachio can improve blood lipids and ameliorate oxidative stress. In hyperlipidaemic rats (rats with a high-cholesterol diet), eight weeks of administration of pistachio significantly decreased triglycerides and increased total antioxidant activity (73). In a rabbit model of atherosclerosis, short-term administration of the pistachios cyclohexane and methanolic extracts showed beneficial effects on aortic intimal thickness, LDL- cholesterol, and HDL-cholesterol (74).

Recently, it has been shown that three weeks of administration of the pistachio hydroalcoholic extract to diabetic rats significantly improve the lipid profile, inflammation process, and oxidative stress via increasing total antioxidant capacity and reducing lipid peroxidation (75). Also in hypercholesterolemic rabbits, oral administration of pistachio extract significantly increased HDL level compared to the control group. In the most recent study, dietary pistachio has beneficially altered fatty acid profiles in streptozotocin-induced diabetic rats (76).

In clinical studies, pistachio supplementation has been associated with improving lipid profile, increasing low-density lipoprotein, decreasing total cholesterol, and decreasing low-density lipoprotein in both hypercholesterolemic patients and healthy individuals (77) (78) (20).

A systematic review of epidemiological evidence also showed that pistachio supplementation improves plasma lipid profile (79). A recently published meta-analysis has shown that comparing different types of nuts, pistachio, and walnut are more effective in lowering total cholesterol, triglycerides, and LDL cholesterol (80). Then, a systematic review and metaanalysis of randomized controlled trials revealed that pistachios might improve lipid profiles and prevent cardiovascular and metabolic diseases (81). According to the most recent meta-analysis of randomized controlled trials about nuts and blood lipid profiles, pistachio consumption may lower TC levels (82).

It can be concluded that the consumption of pistachios can improve plasma lipid profile and lipoprotein particle size and thereby may help to decrease the risk of cardiovascular disease. The mechanism of action of tree nuts and pistachios on lipid profile is unknown, but some possibilities can be considered. The plant sterols may contribute to the lipid-lowering effect of plant-based diets. In the intestinal lumen, the phytosterols compete with dietary cholesterol for absorption (83). Reducing cholesterol absorption from the intestinal lumen increases endogenous cholesterol synthesis. Thus, LDL receptors are up-regulated and removed from circulation, reducing plasma LDL (83). Pistachios contain 214mg/100g of phytosterol, including stigmasterol, campesterol, and b-sitosterol, the highest phytosterol content among nuts. According to the dose-response relationship, about 200g of pistachios should be consumed daily to reduce plasma cholesterol. As and polyunsaturated fatty acids other compounds affect blood lipid levels, smaller pistachios can also reduce cholesterol levels (84). Pistachios contain high amounts of polyphenols, which can neutralize reactive oxygen species (ROS), scavenges free radicals, and enhance endogenous antioxidant contents (85). The antioxidant activity of pistachios could reduce oxidative stress and protect against diseases related to free radical overproduction, including hyperlipidemia and atherosclerosis. In a randomized double-blinded study in prehypertensive patients, daily supplementation of 640mg anthocyanins (one of the polyphenols of pistachio) for four weeks significantly increased HDL-cholesterol levels (86).

In addition, pistachios are rich in fiber (0.3% of soluble fiber and 10% of insoluble fiber), which could improve lipid profile via inhibiting intestinal absorption of cholesterol (27).

The last possible mechanism is related to the presence of unsaturated fatty acids. Pistachio is a unique source of fatty acids (53.5% of monounsaturated fatty acids, 29.1% of polyunsaturated fatty acids, and small amounts of saturated fatty acids). Some studies have indicated that such a rich acid profile is associated with increased levels of LDL receptors on mononuclear cells that lower total and LDL cholesterol and increase HDL cholesterol (32) (87).

The Effect of Pistachio on Obesity

Obesity is a risk factor for dyslipidemia, type 2 diabetes mellitus, and cardiovascular disease (30). Nuts, including pistachios, contain high-fat levels and are considered energy-dense foods. The long-term intake of high amounts of nuts may increase the risk of obesity. However, some epidemiological studies have provided considerable evidence that the balanced consumption of nuts is not associated with weight gain and obesity (88, 89).

Compared to other nuts, pistachios have a relatively low-fat content (mainly from polyunsaturated and monounsaturated fatty acids) and higher amounts of fiber (90). Regular consumption of pistachios does not cause weight gain. Wang et al. showed that pistachios supplementation (42 or 70g/day) for 12 weeks in 90 patients with metabolic syndrome did not cause weight gain or increase in waist-to-hip ratio (60). Likewise, evaluating the effects of pistachios (20% dietary Energy) in 60 patients with metabolic syndrome for 24 weeks showed no significant change in body weight. However, a significant decrease was observed in waist circumference (91). On the other hand, Parham et al. reported a significant reduction in BMI after daily consumption of pistachio (50g for 12 weeks) compared to the control diet (92).

A recent study showed that the consumption of pistachios (44 grams daily) does not cause weight gain in healthy women (93). A recent systematic review and meta-analysis of 11 randomized controlled trials, including 1593 subjects, showed that a diet with pistachios reduces BMI with no significant effects on body weight and waist circumference (94).

Despite their high energy content, numerous explanations have been proposed as to why consuming pistachios does not lead to being overweight. Some studies have shown that the fat content of nuts is less absorbed than the fat in other foods (95). In the intestine, pistachios cannot absorb fat contained in their cell walls (90). In some interventions, the fat measured in the stool increased during pistachio consumption compared before to the intervention (13) (23).

Pistachios contain polyunsaturated fatty acids, which are easily oxidized compared to saturated fatty acids and have higher thermogenic effects, increasing the metabolism rate (50, 90).

Another mechanism is related to the fiber content of the pistachio. Fiber content is important because clinical and epidemiological investigations have demonstrated that fiber intake is inversely associated with weight gain (96, 97). Pistachios also have a high protein content (21%), which increases satiety and decreases food intake. The process of chewing can also reduce hunger sensations (90). Moreover, pistachios have a low glycemic index, maintaining a satiety status (98). A recent randomized controlled pilot study has shown that the satiety effect of pistachio is similar to biscuits, and pistachio consumption does not cause weight gain (99). In a more recent randomized controlled trial study on 60 overweight and obese women, consumption of pistachio and milk for a month similarly affects the maintenance of satiety in overweight people (100). Due to the importance of satiety regulation on body-weight management, more clinical trials are needed in the future to establish this effect of pistachio.

The Effect of Pistachio on Diabetes

The prevalence of obesity and lifestyle changes have increased the prevalence of diabetes and made diabetes mellitus one of the most common diseases worldwide. Diabetes is the leading risk factor for the development of cardiovascular disease. Diabetes is characterized by insulin resistance, hyperglycemia, and impaired insulin secretion (101, 102).

Epidemiological and interventional studies have shown that nut consumption is conversely related to the risk of diabetes mellitus (103, 104). Pistachio, among nuts, has a low carbohydrate index with a positive effect on glucose metabolism in fasting and postprandial status (50, 105).

In clinical studies, the effect of pistachio has been evaluated on fast plasma glucose, insulin, and postprandial glycemia (106) (19). In a randomized, cross-over study conducted on 20 patients with metabolic syndrome, the consumption of 85g of pistachios along with bread increased glucagon-like peptide (GLP) levels and reduced postprandial glycemia in comparison to patients who consumed bread alone (19). Four weeks of supplementation with a Mediterranean diet supplemented with 20% of energy intake as pistachios significantly decreased fasting plasma glucose compared to the control group (58). In another study conducted on 60 subjects with metabolic syndrome, 24 weeks of consumption of a pistachios diet (20% energy) significantly decreased plasma glucose levels but did not change plasma insulin levels (98).

Recently, in a study conducted by Feng on 59 Chinese women suffering from gestational diabetes mellitus or impaired glucose tolerance, the administration of 42g of pistachios could significantly reduce postprandial glucose and JNFH

GIP and increase GLP-1 levels. Therefore, pistachios can improve the impaired glucose tolerance of patients with gestational diabetes mellitus (107). Finally, a systematic review analyzed the results of four studies in prediabetic and type 2 diabetic patients, daily administration of 50-57g of pistachio, decreased plasma insulin levels, fasting blood glucose, HOMA-IR, and fructosamine, but did not change HbA1c levels (108).

Although many studies have shown the beneficial effect of pistachios on impaired glucose tolerance and diabetes mellitus, more studies with longer study duration are necessary to evaluate the effects of pistachio consumption on insulin resistance and HbA1c.

Several mechanisms can explain the beneficial effects of pistachios in diabetic conditions. Pistachios have a high fiber content, which can decrease carbohydrate absorption (97, 109). Pistachio has healthy fats, low available carbohydrate content, and a high protein content (21%), reducing appetite and food intake. In addition, the pistachio is a nut with high carotenoid content to improve glucose metabolism.

A longitudinal study of 1389 healthy subjects has shown that higher levels of total plasma carotenoids are associated with a lower risk of developing diabetes mellitus or impaired fasting glucose (43).

Pistachio also has some flavonoids (quercetin-3-O-rutinoside, genistein, isoquercetin, rutin, and which can impact enzymes quercetin), responsible for the regulation of carbohydrate digestion and glucose metabolism (110). Administration of guercetin to streptozotocindiabetes-induced rats increased hexokinase, glucose-6-phosphatase, decreased and decreased fructose-6-bisphosphate activities that improve glucose homeostasis (111). In a recent study, five metabolites isolated from the fruit of *P. vera* showed an inhibitory effect on α amylase and α -glycosidase enzymes. The best inhibitors against the α -amylase were pistachionic acid, tirucallol, and masticadienolic acid based on the IC50 values (112).

The synergistic effects of different compounds present in pistachios, including unsaturated fatty acids, flavonoids, and carotenoids, can improve glucose metabolism. Ribeiro et al. showed that the synergism between these compounds could modulate specific miRNA and increase insulin sensitivity via the PI3K-AKT signaling pathway. (108) More research projects should be conducted to join these preliminary findings to the clinical studies and confirm pistachio's role in treating and preventing diabetes mellitus.

Conclusion

Compared to other nuts, pistachio has a healthier nutritional profile with low-fat content, remarkable content of minerals, a high source of vegetable protein and dietary fiber, an excellent source of vitamins, rich composition of phytochemicals, including phenolic compounds, carotenoids, and phytosterols. The results showed the positive effects of pistachios on patients with hypertension, diabetes, obesity, metabolic syndrome, and dyslipidemia. Antioxidant activity, improving endothelial function, inhibiting ACE and cholesterol absorption, glucosidase inhibition, decreasing food intake, and preventing insulin resistance are possible mechanisms of action of pistachio on metabolic syndrome.For the treatment of metabolic syndrome and its components, pistachio can be useful with dosages ranging from 30 to 100g per day. However, the dosage range used in most trials is 42-45g per day, and the lowest effective dose has been proposed to be 35g of pistachios per day. Although available data support the inclusion of pistachios in the diet of all patients with metabolic syndrome, more clinical trials are needed for a more definitive conclusion and determination of the optimum dosage.

Acknowledgment

The authors thank the Vice Chancellor of the Mashhad University of Medical Sciences, Mashhad, Iran. HH suggested the idea and revised the manuscript; MI provided the overall concept and framework and revised the manuscript; SG researched and identified relevant articles and wrote the manuscript; all authors approved the final version.

Conflict of Interest

The authors declare not to have any conflicts of interest.

References

1. Imenshahidi M, Hossenzadeh H. Effects of glycine on metabolic syndrome components: a review. J Endocrinol Invest. 2022;45(5):927-39. 2. Reyes SJ, Pak T, Moon TS. Metabolic syndrome -Evidence-based strategies for patient optimization. Best Pract Res Clin Anaesthesiol. 2020;34(2):131-40.

3. Lillich FF, Imig JD, Proschak E. Multi-target approaches in metabolic syndrome. Front Pharmacol. 2020;11:554961.

4. Baghery F, Mohammadifard N, Khanamani Falahati-Pour S. The effect of pistachio supplementation on metabolic syndrome and its components in adults: a systematic review and meta-analysis of randomized controlled trials. Nutr Rev. 2022;80(10):2051-63.

5. McCracken E, Monaghan M, Sreenivasan S. Pathophysiology of the metabolic syndrome. Clin Dermatol. 2018;36(1):14-20.

6. Rochlani Y, Pothineni NV, Kovelamudi S, Mehta JL. Metabolic syndrome: pathophysiology, management, and modulation by natural compounds. Ther Adv Cardiovasc Dis. 2017;11(8):215-25.

7. Najafi N, Mehri S, Ghasemzadeh Rahbardar M, Hosseinzadeh H. Effects of alpha lipoic acid on metabolic syndrome: A comprehensive review. Phytother Res. 2022;36(6):2300-23.

8. Esmaeelpanah E, Razavi BM, Hosseinzadeh H. Green tea and metabolic syndrome: A 10-year research update review. Iran J Basic Med Sci. 2021;24(9):1159-72.

9. Tabeshpour J, Imenshahidi M, Hosseinzadeh H. A review of the effects of Berberis vulgaris and its major component, berberine, in metabolic syndrome. Iran J Basic Med Sci. 2017;20(5):557-68.

10. Rameshrad M, Razavi BM, Imenshahidi M, Hosseinzadeh H. Vitis vinifera (grape) seed extract and resveratrol alleviate bisphenol-A-induced metabolic syndrome: Biochemical and molecular evidences. Phytother Res. 2019;33(3):832-44.

11. Salaramoli S, Mehri S, Yarmohammadi F, Hashemy SI, Hosseinzadeh H. The effects of ginger and its constituents in the prevention of metabolic syndrome: A review. Iran J Basic Med Sci. 2022;25(6):664-74.

12. Samakar B, Mehri S, Hosseinzadeh H. A review of the effects of Urtica dioica (nettle) in metabolic syndrome. Iran J Basic Med Sci. 2022;25(5):543-53.

13. Salem Z. Pistachio and metabolic syndrome: A review article. J Occup Health Epidemiol. 2014;3(3):171-9.

14. Jenkins DJ, Kendall CW, Josse AR, Salvatore S, Brighenti F, Augustin LS, et al. Almonds decrease postprandial glycemia, insulinemia, and oxidative damage in healthy individuals. J Nutr. 2006;136(12):2987-92.

15. Mansouri SMT, Naghizadeh B, Hosseinzadeh H. The effect of *Pistacia vera* L. gum extract on oxidative damage during experimental cerebral ischemia-reperfusion in rats. Iran Biomed J. 2005;9(4):181-5.

16. Rajaram S, Sabaté J. Nuts, body weight and insulin resistance. Br J Nutr. 2006;96 Suppl 2:S79-86.

17. Aune D, Keum N, Giovannucci E, Fadnes LT, Boffetta P, Greenwood DC, et al. Nut consumption and risk of cardiovascular disease, total cancer, all-cause

and cause-specific mortality: a systematic review and dose-response meta-analysis of prospective studies. BMC Med. 2016;14(1):207.

18. Hosseinzadeh H, Sajadi Tabassi SA, Milani Moghadam N, Rashedinia M, Mehri S. Antioxidant activity of Pistacia vera fruits, leaves and gum extracts. Iran J Pharm Res. 2012;11(3):879-87.

19. Kendall CWC, West SG, Augustin LS, Esfahani A, Vidgen E, Bashyam B, et al. Acute effects of pistachio consumption on glucose and insulin, satiety hormones and endothelial function in the metabolic syndrome. Eur J Clin Nutr. 2014;68(3):370-5.

20. Mateos R, Salvador MD, Fregapane G, Goya L. Why Why should pistachio be a regular food in our diet?. Nutrients. 2022;14(15).

21. Hosseinzadeh H, Tabassi SAS, Moghadam NM, Rashedinia M, Mehri S. Antioxidant activity of *Pistacia vera* fruits, leaves and gum extracts. Iran J Pharmac Res. 2012;11(3):879-87.

22. Kashaninejad, M. and L.G. Tabil. 2011. Pistachio (*Pistacia vera* L.). In Postharvest Biology and Technology of Tropical and Subtropical Fruits: Volume 4: Mangosteen to white sapote. E. M. Yahia, ed., 218-46. Cambridge, U.K.: Woodhead Publishing Ltd.

23. Hosseinzadeh H, Mirshojaeian M, Razavi BM. Antiemetic effect of *Pistacia vera* L. (Pistachio) leaves and nuts aqueous extracts in young chicken. Pharmacologyonline. 2008;2:568-71.

24. Toktam Ziaee T, Hosseinzadeh H. Muscle relaxant, hypnotic and anti-anxiety effects of *Pistacia vera* gum hydroalcoholic extract in mice. Journal Med Plants. 2010;9(36):96-105+207.

25. Hosseinzadeh H, Behravan E, Soleimani MM. Antinociceptive and anti-inflammatory effects of *Pistacia vera* Leaf extract in mice. Iran J Pharm Res. 2011;10(4):821-8.

26. Bozorgi M, Memariani Z, Mobli M, Salehi Surmaghi MH, Shams-Ardekani MR, Rahimi R. Five pistacia species (*P. vera, P. atlantica, P. terebinthus, P. khinjuk, and P. lentiscus*): A review of their traditional uses, phytochemistry, and pharmacology. Sci World J. 2013;2013.

27. Mandalari G, Barreca D, Gervasi T, Roussell MA, Klein B, Feeney MJ, et al. Pistachio nuts (*Pistacia vera* L.): Production, nutrients, bioactives and novel health effects. Plants. 2022; 11 (1):18.

28. Gok HN, Pekacar S, Deliorman Orhan D. Investigation of Enzyme Inhibitory Activities, Antioxidant Activities, and Chemical Properties of *Pistacia vera* Leaves Using LC-QTOF-MS and RP-HPLC. Iran J Pharm Res. 2022;21(1):e127033.

29. Arif AF, Kadam GG, Joshi C. Treatment of hypertension: postmarketing surveillance study results of telmisartan monotherapy, fixed dose combination of telmisartan + hydrochlorothiazide/amlodipine. J Indian Med Assoc. 2009;107(10):730-3. 30. Venkatachalam M, Sathe SK. Chemical composition of selected edible nut seeds. J Agric Food Chem. 2006;54(13):4705-14.

31. Bulló M, Juanola-Falgarona M, Hernández-Alonso P, Salas-Salvadó J. Nutrition attributes and health effects of pistachio nuts. Br J Nutr. 2015;113(S2):S79-S93.

32. Berglund L, Lefevre M, Ginsberg HN, Kris-Etherton PM, Elmer PJ, Stewart PW, et al. Comparison of monounsaturated fat with carbohydrates as a replacement for saturated fat in subjects with a high metabolic risk profile: studies in the fasting and postprandial states. Am J Clin Nutr. 2007;86(6):1611-20.

33. Ros E. Dietary cis-monounsaturated fatty acids and metabolic control in type 2 diabetes. Am J Clin Nutr. 2003;78(3):617S-25S.

34. Manco M, Calvani M, Mingrone G. Effects of dietary fatty acids on insulin sensitivity and secretion. Diabetes Obes Metab. 2004;6(6):402-13.

35. Prapa I, Yanni AE, Nikolaou A, Kostomitsopoulos N, Kalogeropoulos N, Bezirtzoglou E, et al. Dietary Pistachio (*Pistacia vera* L.) Beneficially Alters Fatty Acid Profiles in Streptozotocin-Induced Diabetic Rat. Appl Sci (Switzerland). 2022;12(9).

36. Bailey H, Stein H. Raw and roasted pistachio nuts (*Pistacia vera* L) are "Good" sources of protein based on their digestible indispensable amino acid score (DIAAS) as determined in pigs. J Sci Food Agric. 2020; 100 (10): 3878-85.

37. Abdoshahi A, Mortazavi SA, Shabani AA, Elhamirad AH, Taheri M. Evaluation of protein, fat and fatty acids content of the pistachio (*Pistacia vera* L.) Cultivars of Damghan, Iran. J Nuts. 2011;02(04):15-24. 38. Rothwell JA, Urpi-Sarda M, Boto-Ordoñez M, Knox C, Llorach R, Eisner R, et al. Phenol-Explorer 2.0: a major update of the Phenol-Explorer database integrating data on polyphenol metabolism and pharmacokinetics in humans and experimental animals. Database (Oxford). 2012;2012:bas031.

39. Bulló M, Estruch R, Salas-Salvadó J. Dietary vitamin K intake is associated with bone quantitative ultrasound measurements but not with bone peripheral biochemical markers in elderly men and women. Bone. 2011;48(6):1313-8.

40. Juanola-Falgarona M, Salas-Salvadó J, Estruch R, Portillo MP, Casas R, Miranda J, et al. Association between dietary phylloquinone intake and peripheral metabolic risk markers related to insulin resistance and diabetes in elderly subjects at high cardiovascular risk. Cardiovasc Diabetol. 2013;12:7.

41. Bulló M, Lamuela-Raventós R, Salas-Salvadó J. Mediterranean diet and oxidation: nuts and olive oil as important sources of fat and antioxidants. Curr Top Med Chem. 2011;11(14):1797-810.

42. Barreca D, Trombetta D, Smeriglio A, Mandalari G, Romeo O, Felice MR, et al. Food flavonols: Nutraceuticals with complex health benefits and functionalities. Trends Food Sci Technol. 2021;117:194-204.

43. Akbaraly TN, Fontbonne A, Favier A, Berr C. Plasma carotenoids and onset of dysglycemia in an elderly population: results of the Epidemiology of Vascular Ageing Study. Diabetes Care. 2008;31(7):1355-9.

44. Bolling BW, Chen CY, McKay DL, Blumberg JB. Tree nut phytochemicals: composition, antioxidant capacity, bioactivity, impact factors. A systematic review of almonds, Brazils, cashews, hazelnuts, macadamias, pecans, pine nuts, pistachios and walnuts. Nutr Res Rev. 2011;24(2):244-75.

45. Dixon RA, Xie DY, Sharma SB. Proanthocyanidins-a final frontier in flavonoid research? New Phytol. 2005;165(1):9-28.

46. Phillips KM, Ruggio DM, Ashraf-Khorassani M. Phytosterol composition of nuts and seeds commonly consumed in the United States. J Agric Food Chem. 2005;53(24):9436-45.

47. Lima VC, Rosen RB, Farah M. Macular pigment in retinal health and disease. Int J Ret Vit. 2016;2(1):19.

48. Sabaté J, Ang Y. Nuts and health outcomes: new epidemiologic evidence. Am J Clin Nutr. 2009; 89(5):1643s-8s.

49. Jenkins DJ, Kendall CW, Banach MS, Srichaikul K, Vidgen E, Mitchell S, et al. Nuts as a replacement for carbohydrates in the diabetic diet. Diabetes Care. 2011;34(8):1706-11.

50. Abbaspour H, Fallahyan F, Fahimi H, Afshari H. Response of *Pistacia vera* L. in salt tolerance to inoculation with arbuscular mycorrhizal fungi under salt stress. Acta Horticulturae2006. p. 383-9.

51. Dreher ML. Pistachio nuts: composition and potential health benefits. Nutr Rev. 2012;70(4):234-40.

52. Mohammadifard N, Salehi-Abargouei A, Salas-Salvadó J, Guasch-Ferré M, Humphries K, Sarrafzadegan N. The effect of tree nut, peanut, and soy nut consumption on blood pressure: a systematic review and meta-analysis of randomized controlled clinical trials. Am J Clin Nutr. 2015;101(5):966-82.

53. Mayhew AJ, de Souza RJ, Meyre D, Anand SS, Mente A. A systematic review and meta-analysis of nut consumption and incident risk of CVD and all-cause mortality. Br J Nutr. 2016;115(2):212-25.

54. Hernández-Alonso P, Salas-Salvadó J, Baldrich-Mora M, Juanola-Falgarona M, Bulló M. Beneficial effect of pistachio consumption on glucose metabolism, insulin resistance, inflammation, and related metabolic risk markers: a randomized clinical trial. Diabetes Care. 2014;37(11):3098-105.

55. Khorramirad A, Heidari S, Parham M, Arsang Jang S, Hozoori M. Pistachio Nut effects on the blood lipid profile in patients with type II diabetes mellitus: a single-blind randomized crossover controlled clinical trial. Iran Heart J. 2021;22(3):23-32.

56. West SG, Gebauer SK, Kay CD, Bagshaw DM, Savastano DM, Diefenbach C, et al. Diets containing pistachios reduce systolic blood pressure and peripheral vascular responses to stress in adults with dyslipidemia. Hypertension. 2012;60(1):58-63.

57. Sauder KA, McCrea CE, Ulbrecht JS, Kris-Etherton PM, West SG. Pistachio nut consumption modifies systemic hemodynamics, increases heart rate variability, and reduces ambulatory blood pressure in well-controlled type 2 diabetes: a randomized trial. J Am Heart Assoc. 2014;3(4).

58. Sari I, Baltaci Y, Bagci C, Davutoglu V, Erel O, Celik H, et al. Effect of pistachio diet on lipid parameters, endothelial function, inflammation, and oxidative status: A prospective study. Nutrition. 2010;26(4):399-404.

59. Sheridan MJ, Cooper JN, Erario M, Cheifetz CE. Pistachio nut consumption and serum lipid levels. J Am Coll Nutr. 2007;26(2):141-8.

60. Wang X, Li Z, Liu Y, Lv X, Yang W. Effects of pistachios on body weight in Chinese subjects with metabolic syndrome. Nutr J. 2012;11:20.

61. Kasliwal RR, Bansal M, Mehrotra R, Yeptho KP, Trehan N. Effect of pistachio nut consumption on endothelial function and arterial stiffness. Nutrition. 2015;31(5):678-85.

62. Dumandan N, Angelica M, Aldemita MD, Torio M. Extraction And Characterization of Bioactive Peptides Derived from the Hydrolysates of Total Soluble Proteins of Pistachio Nuts (*Pistacia vera* L.). KIMIKA. 2014;25:1-10.

63. Li P, Jia J, Fang M, Zhang L, Guo M, Xie J, et al. In vitro and in vivo ACE inhibitory of pistachio hydrolysates and in silico mechanism of identified peptide binding with ACE. Process Biochem. 2014;49(5):898-904.

64. Landmesser U, Dikalov S, Price SR, McCann L, Fukai T, Holland SM, et al. Oxidation of tetrahydrobiopterin leads to uncoupling of endothelial cell nitric oxide synthase in hypertension. J Clin Invest. 2003;111(8):1201-9.

65. Touyz RM. Reactive oxygen species, vascular oxidative stress, and redox signaling in hypertension: what is the clinical significance? Hypertension. 2004;44(3):248-52.

66. Verma MK, Jaiswal A, Sharma P, Kumar P, Singh AN. Oxidative stress and biomarker of TNF- α , MDA and FRAP in hypertension. J Med Life. 2019;12(3):253-9.

67. Lassègue B, Griendling KK. Reactive oxygen species in hypertension; An update. Am J Hypertens. 2004;17(9):852-60.

68. Yousefian M, Shakour N, Hosseinzadeh H, Hayes AW, Hadizadeh F, Karimi G. The natural phenolic compounds as modulators of NADPH oxidases in hypertension. Phytomedicine. 2019;55:200-13.

69. Halvorsen BL, Carlsen MH, Phillips KM, Bøhn SK, Holte K, Jacobs DR, Jr., et al. Content of redox-active compounds (ie, antioxidants) in foods consumed in the United States. Am J Clin Nutr. 2006;84(1):95-135.

70. Grace MH, Esposito D, Timmers MA, Xiong J, Yousef G, Komarnytsky S, et al. Chemical composition, antioxidant and anti-inflammatory properties of pistachio hull extracts. Food Chem. 2016;210:85-95.

71. Cicero AF, Ertek S, Borghi C. Omega-3 polyunsaturated fatty acids: their potential role in blood pressure prevention and management. Curr Vas Pharmacol. 2009;7(3):330-7.

72. Engler MM, Engler MB, Goodfriend TL, Ball DL, Yu Z, Su P, et al. Docosahexaenoic acid is an antihypertensive nutrient that affects aldosterone production in SHR. Proc Soc Exp Biol Med. 1999;221(1):32-8.

73. Alturfan AA, Emekli-Alturfan E, Uslu E. Consumption of pistachio nuts beneficially affected blood lipids and total antioxidant activity in rats fed a high-cholesterol diet. Folia Biologica. 2009;55(4):132-6.

74. Marinou KA, Georgopoulou K, Agrogiannis G, Karatzas T, Iliopoulos D, Papalois A, et al. Differential effect of *Pistacia vera* extracts on experimental atherosclerosis in the rabbit animal model: An experimental study. Lipids Health Dis. 2010;9.

75. Hosseini S, Nili-Ahmadabadi A, Nachvak SM, Dastan D, Moradi S, Abdollahzad H, et al. Antihyperlipidemic and Antioxidative Properties of Pistacia atlantica subsp. kurdica in Streptozotocin-Induced Diabetic Mice. Diabetes Metab Syndr Obes. 2020;13:1231-6.

76. Prapa I, Yanni AE, Nikolaou A, Kostomitsopoulos N, Kalogeropoulos N, Bezirtzoglou E, et al. Dietary Pistachio (*Pistacia vera* L.) Beneficially Alters Fatty Acid Profiles in Streptozotocin-Induced Diabetic Rat. Appl Sci. 2022;12(9):4606.

77. Edwards K, Kwaw I, Matud J, Kurtz I. Effect of pistachio nuts on serum lipid levels in patients with moderate hypercholesterolemia. J Am Coll Nutr. 1999;18(3):229-32.

78. Kocyigit A, Koylu AA, Keles H. Effects of pistachio nuts consumption on plasma lipid profile and oxidative status in healthy volunteers. Nutr Metab Cardiovasc Dis. 2006;16(3):202-9.

79. Lippi G, Cervellin G, Mattiuzzi C. More pistachio nuts for improving the blood lipid profile. Systematic review of epidemiological evidence. Acta Biomed. 2016;87(1):5-12.

80. Liu K, Hui S, Wang B, Kaliannan K, Guo X, Liang L. Comparative effects of different types of tree nut consumption on blood lipids: a network meta-analysis of clinical trials. Am J Clin Nutr. 2019;111(1):219-27.

81. Hadi A, Asbaghi O, Kazemi M, Haghighian HK, Pantovic A, Ghaedi E, et al. Consumption of pistachio nuts positively affects lipid profiles: A systematic review and meta-analysis of randomized controlled trials. Crit Rev Food Sci Nutr. 2021:1-14.

82. Gunathilake M, Van NTH, Kim J. Effects of nut consumption on blood lipid profile: A meta-analysis of randomized controlled trials. Nutr Metab Cardiovas Dis. 2022;32(3):537-49.

83. Terzo S, Baldassano S, Caldara GF, Ferrantelli V, Lo Dico G, Mulè F, et al. Health benefits of pistachios consumption. Nat Prod Res. 2019;33(5):715-26.

84. Ostlund RE, Jr., Racette SB, Stenson WF. Effects of trace components of dietary fat on cholesterol metabolism: phytosterols, oxysterols, and squalene. Nutr Rev. 2002;60(11):349-59.

85. Paterniti I, Impellizzeri D, Cordaro M, Siracusa R, Bisignano C, Gugliandolo E, et al. The Anti-Inflammatory and Antioxidant Potential of Pistachios (*Pistacia vera* L.) In Vitro and In Vivo. Nutrients. 2017;9(8).

86. Hassellund SS, Flaa A, Kjeldsen SE, Seljeflot I, Karlsen A, Erlund I, et al. Effects of anthocyanins on cardiovascular risk factors and inflammation in prehypertensive men: a double-blind randomized placebo-controlled crossover study. J Hum Hypertens. 2013;27(2):100-6.

87. Mustad VA, Etherton TD, Cooper AD, Mastro AM, Pearson TA, Jonnalagadda SS, et al. Reducing saturated fat intake is associated with increased levels of LDL receptors on mononuclear cells in healthy men and women. J Lipid Res. 1997;38(3):459-68.

88. Tan SY, Dhillon J, Mattes RD. A review of the effects of nuts on appetite, food intake, metabolism, and body weight. Am J Clin Nutr. 2014;100(suppl_1):412S-22S. 89. Vadivel V, Kunyanga CN, Biesalski HK. Health benefits of nut consumption with special reference to body weight control. Nutrition. 2012;28(11):1089-97. 90. Xia K, Yang T, An LY, Lin YY, Qi YX, Chen XZ, et al. The relationship between pistachio (*Pistacia vera* L) intake and adiposity: A systematic review and meta-analysis of randomized controlled trials. Medicine (Baltimore). 2020;99(34):e21136.

91. Gulati S, Misra A, Pandey RM, Bhatt SP, Saluja S. Effects of pistachio nuts on body composition, metabolic, inflammatory and oxidative stress parameters in Asian Indians with metabolic syndrome: A 24-wk, randomized control trial. Nutrition. 2014;30(2):192-7.

92. Parham M, Heidari S, Khorramirad A, Hozoori M, Hosseinzadeh F, Bakhtyari L, et al. Effects of pistachio nut supplementation on blood glucose in patients with type 2 diabetes: a randomized crossover trial. Rev Diabet Stud. 2014;11(2):190-6.

93. Fantino M, Bichard C, Mistretta F, Bellisle F. Daily consumption of pistachios over 12 weeks improves dietary profile without increasing body weight in healthy women: A randomized controlled intervention. Appetite. 2020;144:104483.

94. Xia K, Yang T, An LY, Lin YY, Qi YX, Chen XZ, et al. The relationship between pistachio (*Pistacia vera* L) intake and adiposity A systematic review and metaanalysis of randomized controlled trials. Medicine (United States). 2020;99(34).

95. Baer DJ, Gebauer SK, Novotny JA. Measured energy value of pistachios in the human diet. Br J Nutr. 2012;107(1):120-5.

96. Ye EQ, Chacko SA, Chou EL, Kugizaki M, Liu S. Greater whole-grain intake is associated with lower risk of type 2 diabetes, cardiovascular disease, and weight gain. J Nutr. 2012;142(7):1304-13.

97. Buscemi J, Pugach O, Springfield S, Jang J, Tussing-Humphreys L, Schiffer L, et al. Associations between fiber intake and Body Mass Index (BMI) among African-American women participating in a randomized weight loss and maintenance trial. Eat Behav. 2018;29:48-53.

98. Gulati S, Misra A, Pandey RM, Bhatt SP, Saluja S. Effects of pistachio nuts on body composition, metabolic, inflammatory and oxidative stress parameters in Asian Indians with metabolic syndrome: a 24-wk, randomized control trial. Nutrition. 2014;30(2):192-7.

99. Carughi A, Bellisle F, Dougkas A, Giboreau A, Feeney MJ, Higgs J. A randomized controlled pilot study to assess effects of a daily pistachio (*pistacia vera*) afternoon snack on next-meal energy intake, satiety, and anthropometry in french women. Nutrients. 2019;11(4).

100. Karandish M, Sheikhi L, Latifi SM, Davoudi I. Comparison of the effect of milk and pistachio snacks (*pistacia vera*) consumption on satiety status, body fat percent, and macronutrient intake in overweight or obese women: A randomized controlled trial. Obesity Med. 2021;23.

101. Sarwar N, Gao P, Seshasai SR, Gobin R, Kaptoge S, Di Angelantonio E, et al. Diabetes mellitus, fasting blood glucose concentration, and risk of vascular disease: a collaborative meta-analysis of 102 prospective studies. Lancet. 2010;375(9733):2215-22.

102. Imenshahidi M, Karimi G, Hosseinzadeh H. Effects of melatonin on cardiovascular risk factors and metabolic syndrome: a comprehensive review. Naunyn Schmiedebergs Arch Pharmacol. 2020;393(4):521-36.

103. Jenkins DJ, Hu FB, Tapsell LC, Josse AR, Kendall CW. Possible benefit of nuts in type 2 diabetes. J Nutr. 2008;138(9):1752s-6s.

104. Kochar J, Gaziano JM, Djoussé L. Nut consumption and risk of type II diabetes in the Physicians' Health Study. Eur J Clin Nutr. 2010;64(1):75-9.

105. Akan LS, Sürücüoğlu MS. Production and characteristics of a traditional food: Turkish delight (Lokoom). J Food Agric Environ. 2012;10(1):71-3.

106. Kendall CWC, Josse AR, Esfahani A, Jenkins DJA. The impact of pistachio intake alone or in combination with high-carbohydrate foods on post-prandial glycemia. Eur J Clin Nutr. 2011;65(6):696-702.

107. Feng X, Liu H, Li Z, Carughi A, Ge S. Acute effect of pistachio intake on postprandial glycemic and gut hormone responses in women with gestational diabetes or gestational impaired glucose tolerance: A randomized, controlled, crossover study. Front Nutr. 2019;6:186.

108. Ribeiro PVM, Silva A, Almeida AP, Hermsdorff HH, Alfenas RC. Effect of chronic consumption of pistachios (*Pistacia vera* L.) on glucose metabolism in prediabetics and type 2 diabetics: A systematic review. Crit Rev Food Sci Nutr. 2019;59(7):1115-23.

109. Ahmad R, Almubayedh H, Ahmad N, Naqvi AA, ethnopharmacology, Ethnobotany, Riaz М. phytochemistry, biological activities and toxicity of Pistacia chinensis subsp. integerrima: А Phytother comprehensive review. Res. 2020;34(11):2793-819.

110. Gholamhoseinian A, Fallah H, Sharifi-Far F, Mirtajaddini M. The inhibitory effect of some iranian plants extracts on the alpha glucosidase. Iran J Basic Med Sci. 2008;11(1):1-9.

111. Babujanarthanam R, Kavitha P, Pandian MR. Quercitrin, a bioflavonoid improves glucose homeostasis in streptozotocin-induced diabetic tissues by altering glycolytic and gluconeogenic enzymes. Fundam Clin Pharmacol. 2010;24(3):357-64.

112. Lawali YD, Mehmet A, Tuba A, Ahmet C. Antidiabetic and anticholinesterase properties of extracts and pure metabolites of fruit stems of pistachio (*Pistacia vera* l.). Curr Org Chem. 2020;24(7):785-97.